GURU KASHI UNIVERSITY



Diploma in Health Assistant

Session: 2023-24

Department of Paramedical Sciences

Programme Structure

	Semester: 1st						
Sr. No.	Course Code	Course Name	Type of Course				No. of Credits
				L	T	Ρ	_
1	DHA101	General Introductory Biology	Core	3	0	0	3
2	DHA102	Fundamental Chemistry	Core	3	1	0	4
3	DHA103	General Microbiology	Core	3	1	0	4
4	DHA104	Basic Elementary Physics	Core	3	1	0	4
5	DHA105	General Introductory Biology (Practical)	Skill Based	0	0	2	1
6	DHA106	Fundamental Chemistry (Practical)	Skill Based	0	0	4	2
7	DHA107	General Microbiology (Practical)	Skill Based	0	0	4	2
8	DHA108	Basic Elementary Physics (Practical)	Skill Based	0	0	4	2
	1		Total	12	3	14	22

	Semester: 2nd						
Sr. No.	Course	Course Name	Type of				No. of Credits
	Code		Course	L	Т	Р	
1	DHA201	English and Communication Skills	Core	3	1	0	4
2	DHA202	Anatomy and Physiology -I	Core	3	1	0	4
3	DHA203	Basic Computers and Information Science	Core	3	1	0	4
4	DHA204	Basic Nursing Practice	Core	3	1	0	4
5	DHA205	Mathematics and Statistics	Core	2	0	0	2
6	DHA206	Basic Computers and Information Science (Practical)	Skill Based	0	0	4	2
7	DHA207	Anatomy and Physiology -I (Practical)	Skill Based	0	0	4	2
	·	· · · ·	Total	12	4	12	22

	Semester: 3rd						
Sr. No	Course Code	Course Name	Type of Course				No. of Credit
•				L	T	Ρ	s
1	DHA301	Anatomy & Physiology-II	Core	3	1	0	4
2	DHA302	Pharmacology and Pharmacy-I	Core	3	1	0	4
3	DHA303	Gynecology & Obstetrics	Core	3	1	0	4
4	DHA304	Zoology	Core	3	1	0	4
5	DHA305	Environmental Health	Core	4	0	0	4
6	DHA306	Anatomy & Physiology- II (Practical)	Skill Based	0	0	4	2
7	DHA307	Zoology (Practical)	Skill Based	0	0	4	2
	1	1	Total	16	4	8	24

	Semester: 4th						
Sr. No	Course Code	Course Name	Type of Course				No. of Credit
•				L	T	Р	S
1	DHA401	Epidemiology and Community Diagnosis	Core	3	1	0	4
2	DHA402	General Medicine -I	Core	3	0	0	3
3	DHA403	General Surgery-I	Core	2	1	0	3
4	DHA404	Pharmacology and Pharmacy	Core	2	1	0	3
5	DHA405	Basics Medical Procedure and First Aid	Core	2	1	0	3
6	DHA406	General Medicine-I (Practical)	Skill Based	0	0	4	2
7	DHA407	General Surgery-I (Practical)	Skill Based	0	0	4	2
	1	1	Total	12	4	8	20

	Semester: 5th							
Sr. No.	Course Code	Course Name	Type of Course				No. of Credits	
				L	Т	Р		
1	DHA501	General Surgery -II	Core	3	1	0	4	
2	DHA502	General Medicine -II	Core	3	1	0	4	
3	DHA503	Clinical Pathology	Core	3	1	0	4	
4	DHA504	Primary Health Care/ Family Management	Core	4	0	0	4	
5	DHA505	Health Education and Health Management	Core	4	0	0	4	
6	DHA506	General surgery-II (Practical)	Skill Based	0	0	4	2	
7	DHA507	General medicine-II (Practical)	Skill Based	0	0	4	2	
	1	1	Total	17	3	8	24	

	Semester 6th						
Sr. No.	Course Code	Course Name	Type of Course	L	Т	Р	No. of Credits
1	DHA601	Professional Training/ Internship (6 Months)	Skill Based	-	-	-	20
			Total	0	0	0	20

Evaluation Criteria for Theory Courses

A. Continuous Assessment: [25 Marks]

CA1- Surprise Test (Two best out of three) (10 Marks) CA2- Assignment(s) (10 Marks) CA3- Term paper/ Quiz/Presentation (05 Marks)

- B. Attendance (05 Marks)
- C. Mid-Semester Test: (30 Marks)
- D. End-Semester Exam: (40 Marks)

Semester 1st

Course Title- General Introductory Biology

Course Code:DHA101

Course Content

UNIT-I

Biology & Its Branches; Scientific methods in Biology; Scope of biology and career options in Medical Laboratory Sciences. Structure and function of tissues - epithelial, connective, muscular and nervous

UNIT-II

Cell as a basic UNIT of life - discovery of cell, cell theory, cell as a self contained UNIT; prokaryotic and eukaryotic cell; unicellular and multicellular organisms; Ultra structure of prokaryotic and eukaryotic cell - cell wall, cell membrane - UNIT membrane concept (Fluid-Mosaic model); membrane transport; cellular movement (exocytosis, endocytosis)

UNIT-III

Cell organelles and their functions- nucleus, mitochondria, plastids, endoplamasic reticulum, Gogli complex, lysosomes, microtubules, centriole, vacuole, cytoskeleton, cilia and flagella, ribosomes, Molecules of cell; inorganic and organic materials - water, salt, mineral ions, carbohydrates, lipids, amino acids, proteins, nucleotides, nucleic acids (DNA and RNA), Cell division: Binary fission, Cell cycle: Mitosis, Meiosis

UNIT-IV

15 Hours

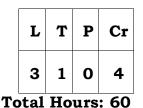
Continuity of life - heredity, variation; mendel's laws of inheritance, chromosomal basis of inheritance; other patterns of inheritance - incomplete dominance, multiple allelism, quantitative inheritance. Chromosomes - bacterial cell and eukaryotic cell; parallelism between genes and chromosomes; genome, linkage and crossing over; gene mapping; recombination; DNA as a genetic material - its structure and replication; structure of RNA and its role in protein synthesis

Transactional modes

Video based teaching, Collaborative teaching, Case based teaching, Question

Suggested Readings:

- Reece, J.B., Urry, L.A., Cain, M.L., Wasserman, S.A., Minorsky, P.V. & Jackson, R.B. (2011). Campbell Biology (9th Edition). Pearson Benjamin Cummings Publishers, San Francisco, USA.
- Fried, G.H. &Hademenos, G.J. (2002). Schaum's Biology. Tata McGraw Hill Publications, New Delhi.



13 Hours

15 Hours

Cr

4

Course Title- Fundamental Chemistry Course Code:DHA102

Course Contents

UNIT I

Solid State Classification of solids based on different binding forces :molecular, ionic covalent and metallic solids, amorphous and crystalline solids(elementary idea),UNIT cell in two dimensional and three dimensional lattices, calculation of density of UNIT cell, packing in solids, packing efficiency, voids ,number of atoms per UNIT cell in a cubic UNIT cell, point defects, electrical and magnetic properties, Band theory of metals ,conductors, semiconductors and insulators and n and p type semiconductors

UNIT II

Solutions Types of solutions, expression of concentration of solutions of solids in liquids, solubility of gases in liquids, solid solutions, colligative properties – relative lowering of vapour pressure, Raoult's law , elevation 8 of B.P., depression of freezing point, osmotic pressure, determination of molecular masses using colligative properties, abnormal molecular mass, Vant Hoff factor, Electrochemistry Redox reactions; conductance in electrolytic solutions, specific and molar conductivity variations of conductivity with concentration.

UNIT III

Kohlrausch's Law, electrolysis and laws of electrolysis (elementary idea), dry cell – electrolytic cells and Galvanic cells; lead accumulator, EMF of a cell, standard electrode potential, Nernst equation and its application to chemical cells. Relation between Gibbs energy change and EMF of a cell, fuel cells; corrosion. Chemical Kinetics Rate of a reaction (average and instantaneous), factors affecting rates of reaction: concentration, temperature, catalyst; order and molecularity of a reaction; rate law and specific rate constant, integrated rate equations and half life (only for zero and first order reactions); concept of collision theory (elementary idea, no mathematical treatment).Activation energy, Arrhenious equation.

UNIT IV

15 Hours

16 Hours

TP

Total Hours 60

L

3 1 0

14 Hours

Surface Chemistry Adsorption – physisorption and chemisorption; factors affecting adsorption of gases on solids; catalysis :homogenous and ids and suspensions; lyophillic, lyophobic multimolecular and macromolecular colloids; properties of colloids; Tyndall effect, Brownian movement, electrophoresis, coagulation; emulsions – types of emulsions.

General Principles and Processes of Isolation of Elements Principles and methods of extraction – concentration, oxidation, reduction electrolytic method and refining; occurrence and principles of extraction of aluminium, copper, zinc and iron.

Transactional modes

Video based teaching, Collaborative teaching, Case based teaching, Question

- "Chemistry: The Central Science" by Theodore L. Brown, H. Eugene LeMay, and Bruce E. Bursten.
- "General Chemistry" by Linus Pauling.
- "Chemical Principles: The Quest for Insight" by Peter Atkins and Loretta Jones.
- "Inorganic Chemistry" by Gary L. Miessler, Paul J. Fischer, and Donald A. Tarr

Course Title- General Microbiology

Course Code:DHA103

Course Contents

UNIT I

Introduction to Microbiology Definition, Brief history, importance of microbiology, Structure of bacteria.

UNIT II

Types of bacteria, Classification of bacteria on the basis of shapes, Anatomical structure of a bacterial cell including spores, flagella and capsules, Bacterial growth and nutrition of bacteria. Microscopy -

Principle and care, working of Simple microscope and compound microscope

UNIT III

Sterilization - definition, By dry heat, Moist heat, Autoclave& hot air oven- their structure, functioning, controls and sterilization indicators.By radiation and filtration. Antiseptics and disinfectants. Definitions, types, properties, use of disinfectants and antiseptics

UNIT IV

Bacterial culture and culture techniquesInoculations of culture media, aerobic and anaerobic culture, isolation of pure and mixed cultures. Staining techniques, Methods of smear preparation, Gram stain, Ziehl-Neelson's (Z-N) stain, Albert's stain.

Transactional modes

Video based teaching, Collaborative teaching, Case based teaching, Question

Suggested Readings

- Textbook of Medical Microbiology by Satish Gupta; JP Brothers, New Delhi
- Practical Book of Medical Microbiology by Satish Gupta; JP Brothers, New Delhi
- An Introduction to Medical Laboratory Technology by FJ Baker; Butterworth – Heinemann; Oxford
- *Textbook of Medical Laboratory Technology by Praful B Godkar;* BhalaniPublishing House, Mumbai

	L	Т	Ρ	Cr				
	3	1	0	4				
Total Hours 60								

13 Hours

15 Hours

17 Hours

Course Title- Basic Elementary Physics

Course Code:DHA104

Course Contents

UNIT I

Si UNITs,Need for measurement: UNITs of measurement, system of UNITs SI UNITs. Fundamental and derived UNITs, length and time measurements.

UNIT II

Magnetic effects of current and magnetism, Concept of magnetic field, Oersted's experiment, Biot- Savart law and its application current carrying circular loop.Ampere's law and its applications to infinitely long, straight wire, straight and steroidal solenoids.

UNIT III

Atoms & NucleiAlpha-particle scattering experiment, Rutherford's model of atom, Bohr model, Energy levels. hydrogen spectrum. Composition and size of nucleus, atomic masses, isotopes, isobars, isotones Radioactivity-alpha, beta and gamma particles/rays and their properties, radioactive decay law. Applications of radio activity.

UNIT IV

15 Hours

Optics, Reflection of light: spherical mirrors & its types.Refraction of Light: lenses &its types. Image formations, magnification & power of a lens, Refraction and dispersion of light through a prism.

Scattering of light-blue colour of the sky and reddish appearance of the sun at sunrise and sunset.Microscope & their Magnifying Powers, Photo chromatography

Transactional modes

Video based teaching, Collaborative teaching, Case based teaching, Question

Suggested Readings

- Elementary Physics by FranklinHerman Ayres
- Exercise in Elementary Physics by Charle R.
- Particle Physics in Laboratory by Alexander & Studiniken

Course Title- General Introductory Biology (Practical)

Course Code:DHA105

L	Т	Р	Cr
0	0	2	1

Total Hours 15

	L	Т	Ρ	Cr
	3	1	0	4
То	tal	Ho	urs	: 60

14 Hours

16 Hours

Course Contents

List of Practical's / Experiments:

- 1. Study of Mitosis and Meiosis through animal cells (Grasshopper).
- 2. Study of osmosis and diffusion.

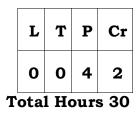
3. Study of Epithelial, Muscle, Nerve and mammalian blood cells through permanent or temporary cells.

Transactional modes

Video based teaching, Collaborative teaching, Case based teaching, Question

- Reece, J.B., Urry, L.A., Cain, M.L., Wasserman, S.A., Minorsky, P.V. & Jackson, R.B. (2011). Campbell Biology (9th Edition). Pearson Benjamin Cummings Publishers, San Francisco, USA.
- Fried, G.H. &Hademenos, G.J. (2002). Schaum's Biology. Tata McGraw Hill Publications, New Delhi.

Course Title- Fundamental Chemistry (Practical) Course Code:DHA106



Course Contents

List of Practical's / Experiments:

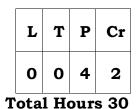
- 1. Cleaning of the laboratory glass ware.
- 2. Preparation of distilled water
- 3. Principle, working and maintenance of pH meter.
- 4. To prepare 0.1 N NaoH solution.
- 5. To prepare 0.2N HCl solution.
- 6. To prepare 0.1 molar H2SO4
- 7. To prepare 0.2 Molar Sodium carbonate solution.

Transactional modes

Video based teaching, Collaborative teaching, Case based teaching, Question

- "Chemistry: The Central Science" by Theodore L. Brown, H. Eugene LeMay, and Bruce E. Bursten.
- "General Chemistry" by Linus Pauling.
- "Chemical Principles: The Quest for Insight" by Peter Atkins and Loretta Jones.
- "Inorganic Chemistry" by Gary L. Miessler, Paul J. Fischer, and Donald A. Tarr

Course Title- General Microbiology (Practical) Course Code:DHA107



Course Contents

List of Practical's / Experiments:

1. Demonstration of safety rules (universal precautions) in a microbiology laboratory

2. Preparation of cleaning agents and techniques of cleaning of glass and plastic ware.

3. Sterilization by autoclave and hot air oven

4. Handling and use of compound microscope

5. Staining techniques: Gram, Albert's, Ziehl - Neelson's

6. Demonstration of motility (Hanging drop method)

7. Preparation and sterilization of various culture media (Nutrient agar,

Nutrientbroth, Blood agar, Chocolate agar, Mac-Conkey agar, Lowenstein-Jensen Media

8. Aerobic and anaerobic culture methods

9. Antimicrobial susceptibility testing by Stokes disc diffusion method

Transactional modes

Video based teaching, Collaborative teaching, Case based teaching, Question

- Textbook of Medical Microbiology by Satish Gupta; JP Brothers, New Delhi
- Practical Book of Medical Microbiology by Satish Gupta; JP Brothers, New Delhi
- An Introduction to Medical Laboratory Technology by FJ Baker; Butterworth –Heinemann; Oxford
- Textbook of Medical Laboratory Technology by Praful B Godkar; BhalaniPublishing House, Mumbai

Course Title- Basic Elementary Physics (Practical)

Course Code:DHA108

Course Contents

List of Practical's / Experiments:

1-basic physics

2-sound

3-heat

4-fundamentals of dc circuits

5-ac circuits

6-magnetic circuits

7-rectification

Transactional modes

Video based teaching, Collaborative teaching, Case based teaching, Question

Suggested Readings

- Elementary Physics by FranklinHerman Ayres
- Exercise in Elementary Physics by Charle R.
- Particle Physics in Laboratory by Alexander & Studiniken

L	Т	Р	Cr
0	0	4	2

Total Hours 30

Semester-II **Course Title- English and Communication Skills**

Course Code:DHA201

Course Contents

UNIT-I

Basics of Grammar- Part I Vocabulary, Synonyms, Antonyms, Prefix and Suffix, Homonyms, Analogies and Portmanteau words. Basics of Grammar -Part II Active, Passive, Direct and Indirect speech, Prepositions, Conjunctions and Euphemisms. Writing Skills, Letter writing, E mail, and Essay, Articles, and Memos, one word substitutes, note making and Comprehension

UNIT-II

Writing and Reading, Summary writing, Creative writing, newspaper reading Practical Exercise, Formal speech, Phonetics, semantics and pronunciation Introduction: Communication: Communication process, Elements of communication, Barriers of communication and how to overcome them, Nuances for communicating with patients and their attenders in hospitals.

UNIT-III

Speaking: Importance of speaking efficiently; Voice culture, Preparation of speech. Secrets of good delivery, Audience,

Psychology, handling, Presentation skills, Individual feedback for each student, Conference/Interview technique. Listening: Importance of listening, Self-assessment, Action plan execution, Barriers in listening, Good and persuasive listening.

UNIT-IV

Reading: What is efficient and fast reading, Awareness of existing reading habits, tested techniques for improving speed, Improving concentration and comprehension through systematic study. Non Verbal Communication: Basics of non-verbal communication, Rapport building skills using neuro- linguistic programming (NLP).

Transactional modes

Video based teaching, Collaborative teaching, Case based teaching, Question

Suggested Readings:

- "The Elements of Style" by William Strunk Jr. and E.B. White
- "How to Win Friends and Influence People" by Dale Carnegie •
- "Crucial Conversations: Tools for Talking When Stakes Are High" by Kerry Patterson, Joseph Grenny, Ron McMillan, and Al Switzler
- "On Writing Well" by William Zinsser

L	Т	Р	Cr	
3	1	0	4	
Tot	al F	Iou	rs 6()

16 Hours

15 Hours

16 Hours

Course Title- Anatomy & Physiology-I

Course Code:DHA202

	L	Т	Ρ	Cr
	3	1	0	4
T	ota	l Ho	our	s 60

Course Contents

UNIT-I

Introduction to Anatomical terms of the human body - Basic anatomical terminology, anatomical position, anatomical planes, levels of organization in the body, organ systems, skeleton, and cavities of the body.

Organization of the human body at the cellular level - Structure of the cell comprising of cell membrane, cytoplasm, cell organelles, nucleus, cell extensions etc.

Organization of the human body at the tissue level - Epithelial, Connective, Muscular& Nervous tissue.

Blood - Composition of blood, Features of red blood cells, white blood cells, platelets.

Lymphatic system - Features of lymph vessels, lymphatic tissue & organs, lymphatics, spleen, tonsil, thymus.

Nervous system - Central nervous system, brain, cerebellum, spinal cord, cranial nerves, autonomic nervous system.

Muscular system - Skeletal muscle, cardiac muscle, smooth muscle, muscles of the body.

UNIT II

16 Hours

Skeletal system - Features of bones, axial skeleton, and appendicular skeleton.

Musculoskeletal system - Joints of upper & lower limb.

Respiratory system - Nose & paranasal sinuses, pharynx, larynx, trachea, lungs. Cardiovascular system - Heart & blood vessels.

Digestive system - Oral cavity, pharynx, salivary glands, oesophagus, stomach, small intestine, large intestine, liver, gallbladder, pancreas.

Urinary system - Kidneys, juxtaglomerular apparatus, ureters, urinary bladder, urethra. Introduction to genetics - Features of chromosomes, DNA. Reproductive system in females - External & internal genital organs, breast. Reproductive system in males - Penis, scrotum, testes, prostate gland.

Endocrine system - Hormones, pituitary gland, thyroid gland, parathyroid glands, adrenal glands, endocrine pancreas. Special senses - Olfactory system, taste apparatus, external middle & internal ear, eye.Skin - Features of skin, hair, sebaceous glands, sweat glands, nails.

UNIT III

Introduction to physiology of the human body -Composition of body, Homeostasis, Introduction to chemistry of life.

14 Hours

Organization of the human body at the cellular level – Function of lipids, carbohydrates, proteins & cell organelles.

Organization of the human body at the tissue level – Function of Epithelial, Connective, Muscular & Nervous tissues.

Blood – Haemopoesis, haemostasis, coagulation of blood, blood transfusion.Lymphatic system – Function of lymph vessels, lymphatic tissue & organs, lymphatics, spleen, tonsil, thymus.

Resistance &immUNITy – Innate immUNITy, acquired immUNITy, humoral & cell mediated immUNITy.

Nervous system – Properties of nerve fibres, function of neuroglia, synapse, CNS, CSF, brain, cranialnerves, demonstration of reflexes.

Muscular system – Properties of skeletal muscle, cardiac muscle, smooth muscle, muscles of the body.

Skeletal system – Functions of bones, axial skeleton, appendicular skeleton. Musculoskeletal system – Movement in the joints of upper & lower limb.

Respiratory system – Physiology of respiration, pulmonary function tests, gas exchange in lungs, transport of gases between lungs & tissues, regulation of respiration.

UNIT IV

15 Hours

Cardiovascular system - Heart & blood vessels: Systemic circulation, pulmonary circulation, ECG, cardiac output, blood pressure.

Digestive system – Process of digestion, function of oral cavity, pharynx, salivary glands, esophagus, stomach, small intestine, large intestine, liver, gallbladder, pancreas.

Urinary system – Function of kidneys, juxtaglomerular apparatus, ureters, urinary bladder, urethra, physiology of urine formation, glomerular filtration, tubular reabsorption, water balance, micturition.

Introduction to genetics - Features of chromosomes, DNA, protein synthesis, dominant inheritance, recessive inheritance, sex linked inheritance.

Reproductive system- female: Physiology of female reproductive system.

Reproductive system – male: Physiology of male reproductive system.

Endocrine system - Mechanism of action of hormones, function of pituitary gland, thyroid gland, parathyroid glands, adrenal glands, endocrine pancreas.

Special senses - Physiology of olfaction, taste, hearing, balance & vision.

Skin – Function of skin, hair, sebaceous glands, sweat glands, nails, temperature regulation.

Transactional modes

Video based teaching, Collaborative teaching, Case based teaching, Question

- SampathMadhyastha'sManipal manual of anatomy for allied health sciences
- Krishna Garg &Madhu Joshi's Practical anatomy workbook

- Dixit's Atlas of Histology for Medical Students
- Basic Histology: A Color Atlas & Text
- Jana's Exam Oriented Practical Anatomy
- Krishan's Anatomy Mnemonics

Course Code:DHA203

Course Contents

UNIT I

Introduction to computer: Introduction, characteristics of computer, block diagram of computer, generations of computer, computer languages.

Input output devices: Input devices(keyboard, point and draw devices, data scanning

devices, digitizer, electronic card reader, voice recognition devices, visioninput devices), output devices(monitors, pointers, plotters, screen image projector, voice response systems).

UNIT II

Processor and memory: The Central Processing UNIT (CPU), main memory. Storage Devices: Sequential and direct access devices, magnetic tape, magnetic disk, optical disk, mass storage devices.

Introduction of windows: History, features, desktop, taskbar, icons on the desktop, operation with folder, creating shortcuts, operation with windows (opening, closing, moving, resizing, minimizing and maximizing, etc.).

UNIT III

Introduction to MS-

Word: introduction, components of a word window, creating, opening and inserting files, editing a document file, page setting and formatting the text, saving the document, spell checking, printing the document file, creating and editing of table, mail merge.

Introduction to Excel: introduction, about worksheet, entering information, saving workbooks and formatting, printing the worksheet, creating graphs.

UNIT IV

Introduction to power-

point: introduction, creating and manipulating presentation, views,

formatting and enhancing text, slide with graphs.

Introduction of Operating System: introduction, operating system concepts, types of operating system.

Computer networks: introduction, types of network (LAN, MAN, WAN, Internet,

Intranet), network topologies (star, ring, bus, mesh, tree, hybrid), componen ts of network.

Internet and its Applications: definition, brief history, basic services (E-Mail, File Transfer

L T P Cr 3 1 0 4

Total Hours 60

15 Hours

16 Hours

15 Hours

Protocol, telnet, the World Wide Web (WWW)), www browsers, use of the int ernet.

Application of Computers in clinical settings.

Transactional modes

Video based teaching, Collaborative teaching, Case based teaching, Question

- "Computer Science: An Overview" by J. Glenn Brookshear
- "Computer Science Distilled: Learn the Art of Solving Computational Problems" by Wladston Ferreira Filho and Raimondo Pictet
- "Python Crash Course" by Eric Matthes
- "Clean Code: A Handbook of Agile Software Craftsmanship" by Robert C. Martin

Course Title- Fundamentals of Nursing

Course Code:DHA204

Course Contents

UNIT I

Introduction to Nursing, Nursing Care of the patient, Meeting the needs of a patient, Assessment of patient, Infection control, Therapeutic Nursing Care, Introduction to Clinical Pharmacology, First Aid Need for First Aid, Minor injuries and ailments, Fractures, Life threatening conditions, Community emergencies & community resources

UNIT II

An Introduction to Nursing. Definition of Nursing - a profession: qualities of a nurse , Professional etiquettes for Nurses. Ethical Aspects of Nursing. ICN code of Ethics for Nurses. Nurses role in safeguarding the clients rights

UNIT III

Terminology, spiritually in Nursing, factors which effect spiritual health, Goals of spiritual care nursing process Sassessment, nursing diagnosis, planning, intervention, evaluation)

UNIT IV

Nursing process. description of nursing process-definitions, characteristics of nursing process-phases of nursing process-assessment-nursing diagnosis,-outcome identification, implementation, evaluation, model of nursing care plan.

Transactional modes

Video based teaching, Collaborative teaching, Case based teaching, Question

Suggested Readings:

- "Fundamentals of Nursing" by Patricia A. Potter, Anne Griffin Perry, Patricia Stockert, and Amy Hall
- "Fundamentals of Nursing: The Art and Science of Person-Centered Nursing Care" by Carol R. Taylor, Pamela Lynn, and Jennifer Bartlett
- "Medical-Surgical Nursing: Assessment and Management of Clinical • Problems" by Sharon L. Lewis, Linda Bucher, Margaret M. Heitkemper, Mariann M. Harding, and Jeffrey Kwong.

Т Ρ Cr L 3 1 4 0 **Total Hours 60**

15 Hours

16 Hours

14 Hours

Course Title- Mathematics and Statistics

Course Code:DHA205

Course Contents

UNIT I

Set theory and real number system Define and denote sets.

Find subsets of a set and represent the sets in Venn diagrams.

The concept of sets, specification of sets, representation and types of sets, Venn diagrams.

Find the union, intersection, complement and difference of given sets. Define cardinality of a finite set

Solve verbal problems using set operations.Prove algebra of sets Define real numbers, absolute value, open and closed intervals and inequalities.

Use the concept of set in selected problems. Proof of the Algebra of sets, De-Morgan's law, Problems related to cardinality of sets.

Set operation, set of numbers, Cartesian products and relation, domain and range of relation.

Real number system and the types of numbers, real numbers line, absolute value, open and closed intervals, inequalities.

UNI-II

14 Hours

17 Hours

Function and graph. Define a function, Classify functions. Identify the different functions. Define domain and range of relation, Functions and their inverse and relatedproblems.Composite function and related problems. Algebraic only. Domain and range (excluding inverse and composite function)Exponential and Logarithmic functions. Matrices and determinants Define the term matrix. Write the rows, columns and order of the matrices. Classify matrices according to their properties. Define the addition and multiplication of matrices (of order m x n, with its different types in 3x3 order).Define a determinant and list the properties of determinant. Define the inverse of a matrix. Definition of matrix and its notation and order

UNIT-III

Types of matrices and simple algebra of matrices. Transpose, Adjoin and inverse of a matrix and related problems. Definition of a determinant. Minors and cofactors, Properties of determinants. Application of matrix and determinant to solve linear system of equation (inverse of matrix and Cramer's Rule) Algebra& Straight Line Recall the formula of distance between two points and its slope Find the angle between two lines and derive the Condition of perpendicularity and parallelism. Find the distance two parallel line. Find the area of triangle. Define quadratic equations and its roots. Define the nature of roots. Formula of distance between two points and its slope Angle between two lines and condition of perpendicularity and

	L	Т	Р	Cr	
	4	0	0	4	
Total Hours 60					

parallelism.Distance two parallel line.Area of triangle.Quadratic equations , its roots and nature of

UNIT IV

13 Hours

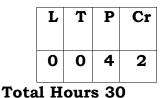
Derivatives and their Applications. Define the term derivatives. Apply definition to get derivatives of the functions xn,(ax + b)n, sin (ax + b), cos (ax + b), ex and logax . Definition of the term derivatives.Geometrical meaning of derivatives. Use the sum, difference, product, quotient and chain rule of derivates to calculate the derivates of algebraic function only.Apply derivate to calculate maximum and minimum values of a given algebric function and other related problems.Application of definition to get derivatives of the functions xn, (ax + b)n, sin (ax + b), cos(ax + b), ex and logax . Using the sum, difference, product, quotientand chain rule of derivates to calculate thederivates of algebric function only. Application of derivate :increasing , decreasing and stationary points.Maximum , minimum values of agiven algebric function and point ofinflection.concave upward and concavedownward (algebraic only)

Transactional modes

Video based teaching, Collaborative teaching, Case based teaching, Question

- "Introduction to the Theory of Computation" by Michael Sipser
- "Calculus" by James Stewart
- "Linear Algebra Done Right" by Sheldon Axler
- "Statistics" by Robert S. Witte and John S. Witte
- "The Art of Statistics: Learning from Data" by David Spiegelhalter

Course Title- Basic in Computer & Information Science (Practical) Course Code:DHA206



Course Contents

List of Practical's / Experiments:

- 1. Introduction to powerpoint: introduction, creating and manipulating presentation, views, formatting and enhancing text, slide with graphs.
- 2. Introduction of Operating System: introduction, operating system concepts, types of operating system.
- Computer networks: introduction, types of network (LAN, MAN, WAN, Internet, Intranet), network topologies (star, ring, bus, mesh, tree, hybrid), compo nents of network.
- Internet and its Applications: definition, brief history, basic services (E-Mail, File Transfer Protocol, telnet, the World Wide Web (WWW)), www browsers, use of the internet.
- 5. Application of Computers in clinical settings.

Transactional modes

Video based teaching, Collaborative teaching, Case based teaching, Question

- "Computer Science: An Overview" by J. Glenn Brookshear
- "Computer Science Distilled: Learn the Art of Solving Computational Problems" by Wladston Ferreira Filho and Raimondo Pictet
- "Python Crash Course" by Eric Matthes
- "Clean Code: A Handbook of Agile Software Craftsmanship" by Robert C. Martin

Course Title- Anatomy & physiology-I (Practical) Course Code:DHA207

	L	Т	Р	Cr
	0	0	4	2
Total Hours 30				

Course Contents

List of Practical's / Experiments:

- 1. Basic anatomical terminology, anatomical position, anatomical planes, levels of organization in the body, organ systems, skeleton, cavities of the body.
- 2. Lymphatic system Features of lymph vessels, lymphatic tissue & organs, lymphatics, spleen, tonsil, thymus.
- 3. Nervous system Central nervous system, brain, cerebellum, spinal cord, cranial nerves, autonomic nervous system.
- 4. Muscular system Skeletal muscle, cardiac muscle, smooth muscle, muscles of the body.
- 5. Skeletal system Features of bones, axial skeleton, appendicular skeleton.
- 6. Musculoskeletal system Joints of upper & lower limb.
- 7. Respiratory system Nose & paranasal sinuses, pharynx, larynx, trachea, lungs.
- 8. Cardiovascular system Heart & blood vessels.
- 9. Digestive system Oral cavity, pharynx, salivary glands, oesophagus, stomach, small intestine, large intestine, liver, gallbladder, pancreas.
- 10. Urinary system Kidneys, juxtaglomerular apparatus, ureters, urinary bladder, urethra.

Transactional modes

Video based teaching, Collaborative teaching, Case based teaching, Question

Suggested Readings

- SampathMadhyastha'sManipal manual of anatomy for allied health sciences
- Krishna Garg &Madhu Joshi's Practical anatomy workbook
- Dixit's Atlas of Histology for Medical Students
- Basic Histology: A Color Atlas & Text
- Jana's Exam Oriented Practical Anatomy
- Krishan's Anatomy Mnemonics

Semester-III

Course Title- Anatomy & Physiology II Course Code:DHA301

Total Hours: 60

14 Hours

Course Contents

UNIT I

Introduction to genetics - Features of chromosomes, DNA.

Reproductive system in females - External & internal genital organs, breast.

Reproductive system in males - Penis, scrotum, testes, prostate gland.

Endocrine system - Hormones, pituitary gland, thyroid gland, parathyroid glands, adrenal glands, endocrine pancreas.

Introduction to Anatomical terms of the human body - Basic anatomical terminology, anatomical position, anatomical planes, levels of organization in the body, organ systems, skeleton, cavities of the body.

Organization of the human body at the cellular level - Structure of the cell comprising of cell membrane, cytoplasm, cell organelles, nucleus, cell extensions etc.

Organization of the human body at the tissue level - Epithelial, Connective, Muscular& Nervous tissue.

Blood - Composition of blood, Features of red blood cells, white blood cells, platelets.

Lymphatic system - Features of lymph vessels, lymphatic tissue & organs, lymphatics, spleen, tonsil, thymus.

UNIT II

16 Hours

Nervous system - Central nervous system, brain, cerebellum, spinal cord, cranial nerves, autonomic nervous system. Muscular system - Skeletal muscle, cardiac muscle, smooth muscle, muscles of the body. Skeletal system - Features of bones, axial skeleton, appendicular skeleton. Musculoskeletal system - Joints of upper & lower limb. Respiratory system - Nose & paranasal sinuses, pharynx, larynx, trachea, lungs. Cardiovascular system - Heart & blood vessels. Digestive system - Oral cavity, pharynx, salivary glands, oesophagus, stomach, small intestine, large intestine, liver, gallbladder, pancreas. Urinary system - Kidneys, juxtaglomerular apparatus, ureters, urinary bladder, urethra. Introduction to genetics - Features of chromosomes, DNA. Reproductive system in females - External & internal genital organs, breast. Reproductive system in males - Penis, scrotum, testes, prostate gland. Endocrine system - Hormones, pituitary gland, thyroid gland, parathyroid glands, adrenal glands, endocrine pancreas. Special senses - Olfactory system, taste apparatus, external middle & internal ear, eye. Skin - Features of skin, hair, sebaceous glands, sweat glands, nails.

L	Т	Р	Cr
3	1	0	4

15 Hours

Introduction to physiology of the human body –Composition of body, Homeostasis, Introduction to chemistry of life. Organization of the human body at the cellular level – Function of lipids, carbohydrates, proteins & cell organelles. Organization of the human body at the tissue level – Function of Epithelial, Connective, Muscular & Nervous tissues. Blood – Haemopoesis, haemostasis, coagulation of blood, blood transfusion. Lymphatic system – Function of lymph vessels, lymphatic tissue & organs, lymphatics, spleen, tonsil, thymus.

Resistance & immunity – Innate immunity, acquired immunity, humoral & cell mediated immunity. Nervous system – Properties of nerve fibres, function of neuroglia, synapse, CNS, CSF, brain, cranialnerves, demonstration of reflexes. Muscular system – Properties of skeletal muscle, cardiac muscle, smooth muscle, muscles of the body. Skeletal system – Functions of bones, axial skeleton, appendicular skeleton. Musculoskeletal system – Movement in the joints of upper & lower limb. Respiratory system – Physiology of respiration, pulmonary function tests, gas exchange in lungs, transport of gases between lungs & tissues, regulation of respiration.

UNIT IV

Cardiovascular system - Heart & blood vessels: Systemic circulation, pulmonary circulation, ECG, cardiac output, blood pressure. Digestive system - Process of digestion, function of oral cavity, pharynx, salivary glands, oesophagus, stomach, small intestine, large intestine, liver, gallbladder, pancreas. Urinary system - Function of kidneys, juxtaglomerular apparatus, ureters, urinary bladder, urethra, physiology of urine formation, glomerular filtration, tubular reabsorption, water balance, micturition. Introduction to genetics - Features of chromosomes, DNA, protein synthesis, dominant inheritance, recessive inheritance, sex linked inheritance. Reproductive system - female: Physiology of female reproductive system. Reproductive system - male: Physiology of male reproductive system. Endocrine system -Mechanism of action of hormones, function of pituitary gland, thyroid gland, parathyroid glands, adrenal glands, endocrine pancreas. Special senses -Physiology of olfaction, taste, hearing, balance & vision. Skin - Function of skin, hair, sebaceous glands, sweat glands, nails, temperature regulation.

Transactional modes

Video based teaching, Collaborative teaching, Case based teaching, Question

Suggested Readings

- SampathMadhyastha'sManipal manual of anatomy for allied health sciences
- Krishna Garg & Madhu Joshi's Practical anatomy workbook
- Dixit's Atlas of Histology for Medical Students
- Basic Histology: A Color Atlas & Text
- Jana's Exam Oriented Practical Anatomy
- Krishan's Anatomy Mnemonics

DHA (DHA23)

Т

1

L

3

Total Hours: 60

Ρ

0

Cr

4

Course Title- Pharmacology and Pharmacy I

Course Code:DHA302

Course	Contents
UNIT I	

Antisialagogues: Atropine, Glycopyrrolate. Sedatives I Anxiolytics: Diazepam, Midazolam, Phenergan, Lorazepam, Chlorpromazine, and Triclofos.

Narcotics: Morphine, Pethidine, Fentanyl, Pentazozine, tramadol. Antiemetic's: Metoclopramide, Ondanseteron, Dexamethasone

UNIT II

Induction Agent: Thiopentone, Diazepam, Midazolam, Ketamine, Propofol, Etomidate. Muscle Relaxants: Depolarizing - Suxamethonium, Non depolarizing - Vecuronium, Atracurium, rocuraniumInhalational Gases: Gases-02, N20, Air, Agents-Ether, Halothane, Isofllurane, Saevoflurane, Desflurane Reversal Agents: Neostigmine, Glycopyrrolate, Atropine, Naloxone, Flumazenil (Diazepam).

UNIT III

Local Anesthetics: Xylocaine, Bupivacaine - Topical, Prilocaine-jelly, Emla -Ointment, Etidocaine. Ropivacaine.

Emergency Drugs: Mode or administration, dilution, dosage and effects Adrenaline, Atropine

Ephedrine, Mephentramine

Bicarbonate, calcium, potassium.

UNIT IV

Inotropes: dopamine, dobutamine, amidarone, Aminophylline, hydrocortisone, antihistaminic, Antihypertensive -Beta-blockers, Cachannel blockers. Antiarrhythmic- xylocard, Vasodilators- nitroglycerin & sodium nitroprusside, Respiratory system- Bronchodilators, Renal system-Diuretics, frusemide, mannitol.

Transactional modes

Video based teaching, Collaborative teaching, Case based teaching, Question

Suggested Readings

- "Basic & Clinical Pharmacology" by Bertram G. Katzung, Anthony J. • Trevor
- "Rang & Dale's Pharmacology" by H.P. Rang, J.M. Ritter, R.J. Flower, and G. Henderson

15 Hours

15 Hours

14 Hours

- "Goodman & Gilman's The Pharmacological Basis of Therapeutics" by Laurence L. Brunton, Bn C. Knollmann, and RandaHilal-Dandan.
- "Pharmacy Practice and the Law" by Richard R. Abood
- "Pharmacy Management: Essentials for All Practice Settings" by Shane P. Desselle, David P. Zgarrick, Greg Alston
- "Pharmacotherapy: A Pathophysiologic Approach" by Joseph T. DiPiro, Gary C. Yee, L. Michael Posey, Stuart T. Haines, Thomas D. Nolin

Course Title- Gynecology & Obstetrics

Course Code:DHA303

Course Contents

UNIT I

Gynecological history & physical exam. Terms for describing gynecological functioning and abnormalities. Techniques for examination of female reproductive organs (breasts, vulva, vagina, cervix, uterus, tubes, ovaries). Principles of patient education. Discussion obstetrics investigation including ultrasound, Discussion gynecological investigation including pap smear and colposcopy with biopsy. Self-breast examination. Menstruation disorders. Common menstrual disorders (Dysmenorrhoea, premenstrual syndrome, menorrhagia, metrorrhagia and dysfunctional uterine bleeding). The treatment of uncomplicated disorders. Common menopausal disorder and its management. Symptoms of complicated or serious conditions related to menstruation Disorders of the breast. Development of the breast, and anatomic variations. Effects of pregnancy & lactation on breast tissues. Common problems of the breast feeding, cracked nipples, mastitis, breast Breast masses including classification causes, abscess. symptoms, management approach. Strategies for treating common problems of breastfeeding. Eczema of the breast Procedure for breast self-examination. Symptoms of breast masses. Genital Prolepses. Definition, causes and stages of genital prolapsed. Sign, symptoms and complication of genital prolapsed. Techniques of assessment of female genital organs. Methods to reduce the risk of complication of genital prolapsed. Correct management of genital prolapsed.

UNIT II

Diseases of the vagina, vulva and cervix. Characteristics and treatments for common disorders (monomial, trichomonal, gonoccocal, bacterial infections) National STD Management Guidelines. Characteristics and treatment for communicable diseases of the reproductive & urinary tracts. Long term effects of chronic or untreated diseases of the reproductive tract. Common disorders of the uterus. (endometerosis. endometrial fibrosis. endometrial tumors)fallopian tubes and ovaries. Differential diagnosis of PID. Relationship of PID and STI. The risks of untreated conditions of the internal reproductive organs. Female urinary tract infections. . Symptoms and differential diagnosis of upper& lower UTI. Treatment for common UTI. Anatomical relationship of difficult child birth and inadequate support of the uterus and bladder. Delivery practices which reduce the occurrence of cystocele and uterine prolapse. Muscle exercises and treatments for urine leakage and urinary retention. Family Planning methods & Infertility. Definitions and examples of different contraceptive devices. Guidelines for safe use of contraceptives method. Pharmacological action, dose, effects, adverse effects, indication, contra indication of contraceptive methods. Complication of different contraceptive methods. Infertility. Anatomical and physiological variation in

	L	Т	Р	Cr	
	3	1	0	4	
Total Hours: 60					

15 Hours

both sexes. Strategies for treating common problems of infertility. Discussion In Vitro fertilization(IVF). Discussion Polycystic ovarian diseases. Semen analysis.

UNIT III

17 Hours

Normal & Abnormal pregnancy. Physiology of normal pregnancy and fetal development. Diagnosis of pregnancy. Use of formula to estimate Period of gestation and expected date of delivery. Methods to reduce common discomforts of pregnancy such as backache, constipation, morning sickness, varicose veins, vulvar itching. Increased nutritional needs in pregnancy, Medications, toxins, habits, infections and other factors which are teratogenic. Ante-natal assessment of fetal well-being. Purposes and recommendations for immunizations during pregnancy Symptoms which may indicate a complication of pregnancy. Anatomy and physiology of conception, embryonic and foetaldevelopment. Fetal circulation and placenta function. Interferences with normal growth and development. Health education measures to promote healthy babies. Complications of pregnancy. The symptoms and risks of : hyperemesis gravid arum, ectopic pregnancy, placenta previa, acute abdomen, multiple fetus, small for dates, polyhydramnios, hydatid form mole, hypertensive disorders of pregnancy, cephalo-pelvic disproportion, malpresentation fetus, premature rupture of membranes, Incompatibility.

The symptoms and risks of maternalanaemia, heart disease, tuberculosis, endocrine disease, diabetes mellitus, jaundice, genital tract infection, urinary tract & renal disease, use of tobacco, alcohol or drugs, severe malnutrition or obesity.

Pregnancy history which indicate increased risk for complications: repeated pregnancy loss, still birth, premature delivery, neonatal death, baby with congenital defect, post partum hemorrhage, retained placenta, prolonged labor, assisted deliveries, caesarean section, perineal surgery, fibroid/cyst/cancer of reproductive organs, history of subfertility.

Definitions of abortion (threatened, spontaneous, induced, complete, incomplete, septic) and management of each at the health post or through referral.

Accidental and non-placental causes of antepartal vaginal bleeding.

Indications for referral to hospital when patient exhibits symptoms of preeclampsia .Abortion law in Nepal. Normal labor and delivery The anatomy and physiology related to normal labor. Assessment of the normal progression of the fetus through the birth canal. Stages of Normal labor. Principles and management of normallabor. The procedure for assisting in the normal delivery of a baby. The principles and procedures for active management of the third stage of labor

UNIT IV

15 Hours

Complications of labor and delivery. Definitions, causes, symptoms and treatments for complications of L & D: premature labor, prolonged/obstructed labor, maternal distress, fetal distress, breech delivery, cord prolapse, hand prolapse, postpartum hemorrhage, retained placent a, maternal injuries (vaginal or cervical tears, rupture of uterus,

inversion of uterus) Prompt, regular uterine massage for prevention& treatment of uterineatony. Procedure for the manual removal of retained placenta. Methods to reduce the risk of complications of labor and delivery. Correct use of oxytocin after delivery. Newborn care & Postnatal care. Hormonal effects of immediate breastfeeding which produce placental expulsion; hypothermia prevention benefits of immediate breastfeeding. Techniques of newborn cord care. Maintaining respiration and temperature in newborns. Assessment of normal physiological signs for newborns. Techniques of newborn assessment-APGAR scoring system. Describe stimulation and resuscitation of the non- breathing child. Necessary newborn care by mothers (umbilical sepsis, conjunctivitis, septicemia). Management of newborn infections. Postnatal care The progress of normal postpartum recovery. Danger signs during postnatal recovery: fever, convulsions, p.v. bleeding or odorous discharge, wound inflammation, calf uterine tenderness/swelling, dysuria, sleeplessness tenderness, or Signs/symptoms management of depression. and postpartum complications: puerperal sepsis, breast infection, deep vein thrombosis, wound infection, urinary tract infection, puerperal psychosis, fistula.

Transactional modes

Video based teaching, Collaborative teaching, Case based teaching, Question

- "Williams Obstetrics" by Kenneth J. Leveno, Steven L. Bloom, Catherine Y. Spong, Jodi S. Dashe, and Brian M. Casey
- "Clinical Gynecologic Endocrinology and Infertility" by Marc A. Fritz and Leon Speroff
- "Current Diagnosis & Treatment Obstetrics & Gynecology" by Alan H. DeCherney, Lauren Nathan, T. Murphy Goodwin, and NeriLaufer

Course Title- Zoology Course Code: DHA304



15 Hours

Course Contents

UNIT I

Meaning of Zoology, Scope of Zoology, Different branches of Zoology related to medical science: On the basis of structure and function - morphology, anatomy, physiology, histology, cytology. On the basis of specific UNIT or field - toxicology, genetics, embryology, evolution, mycology, microbiology, ecology, parasitology, paleontology, taxonomy. On the basis of specific group - entomology, helminthology, protozoology, bacteriology, virology. Definition of Animal tissue and its types. Functions of epithelial tissues i.e. protection, secretion, excretion, absorption, exchange of materials/gases, sensory. Structure, locations and functions of different types of epithelial tissues. Structural and functional study of different types of connective tissues. Location of different types of connective tissues in different regions of our body. Composition and functions of blood and blood plasma, etc., Structure and function of different types of muscular tissues. Location of different types of muscular tissues in different regions of our body. Differences between striated, smooth and cardiac muscles of animals. Definition of nervous tissue and its types. Structural and functional study of different types of nervous tissues.

UNIT II

14 Hours

Definition of taxonomy, species as a basic UNIT of classification, systematics, taxon, lower and higher taxa. Different systems of classification (Natural & Artificial). Modern trends in taxonomy, Binomial system of nomenclature adopted by Carolus Linnaeus (1707-1778). Selected examples of binomial nomenclature of animals. Five kingdom system of classification. Chief characteristics and examples of five kingdoms. Meaning of hosts and parasites, Common types of hosts and parasites with examples. Types of relationships between a host and a parasite. Delicate adjustments between hosts and parasites. Systematic position, distribution, habitat, morphology, life cycle, mode of transmission, pathogenic effects and Preventive measures of :Entamoebahistolytica, Plasmodium vivax, Entamoebagingivalis, Giardia lamblia, Trichomonas vaginalis,

UNIT III

Distribution, habitat, morphology, life cycle, mode of transmission, pathogenic effects and Preventive measures of: Taeniasolium, Hymenolepis nana, Ascarislumbricoides, Ancylostomaduodenale,Wuchereriabancrofti, Taeniasaginata, Trichuristrichiura,Echinococcusgranulosus, Enterobiusvermicularis. Introduction, Classification and public health importance of medically important arthropods. Distribution, habit and habitat, morphology, diseases and control measures of:Mangemite (Sarcoptesscabiei),Cockroaches (Periplanetaamericana), Houseflies (Musca nebulo), Mosquitoes (Culex, Anopheles and Aedes),Sand flies (Phlebotomusargentipes),Human louse (Pediculushumanus), Bed bug (Cimex), Fleas (Xenopsyllacheopis). General concept of Integrated vector management approaches.

UNIT IV

Brief description about origin of life. Definition and Pattern of organic evolution, Morphological and anatomical, palaeontological, biochemical and embryological evidences. Description of : Lamarckism, Darwinism and Neo-Darwinism (modern synthetic theory of evolution) With examples. Summarize the evolution of modern man starting from human ancestors Dryopithecus. Definition of wildlife and conservation, Importance of wildlife conservation. Categories of wildlife with example. Causes of extinction of wildlife. Brief discussion on protected areas.

Transactional modes

Video based teaching, Collaborative teaching, Case based teaching, Question

Suggested Readings:

- Aggarwal, S. 1998. A Textbook of Biology Part II. Vikas Publishing House Pvt. Ltd., New Delhi, India.
- Shukla, G.S. and Upadhyay, V.B. 1993. Economic Zoology.Rastogi Publications, Meerut, India.
- Kotpal, R.L. Modern Textbook of Zoology, Invertebrates.Rastogi Publications, Meerut, India.
- Kotpal, R.L. Modern Textbook of Zoology, Vertebrates.Rastogi Publications, Meerut, India.
- Chatterjee, K.D. Parasitology (Protozology and Helminthology). Medical Publishers, Calcutta, India.

16 Hours

Ρ

Cr

Course Title- Environmental Health Course Code:DHA305

Course Contents

UNIT I

Introduction- Definition of Environment, Environmental Health, Environmental Sanitation and Environmental Pollution. Examples of environmental health, sanitation and pollution. Individual and collective efforts to promote environmental health.Environmental Health Concepts. Definition of environmental hazards, Types and effects of environmental hazards, Concept of environmental threats, Different types of environmental health threats,- Intensification of Agriculture - Industrialization & health -Energy crisis & health, Climate change and its causes. Effects of climate change on health

UNIT II

Environmental Pollution- Concept of environmental pollution health issue, Environmental pollution issues of global & national importance: - Water, Air, Noise, Soil, Chemicals, Pesticides and Radioactive substances.Definition of water pollution, Cases of water pollution and different types of pollutants. -Physical - Chemical – Biological, Primary and secondary preventive measure of water pollution & Water borne disease, Criteria and standards of water quality. Sources of water - Rain - Surface water - Ground water - Shallow wells - Deep wells - - Springs

UNIT III

Waste Management- Definition, Types of waste with examples -Solid waste -Liquid waste - Hazardous waste, Biodegradable and non-biodegradable solid wastes, Role and responsibility of local governments to reduce the amount of non-biodegradable wastes. Minimizing waste 3R concept, Disposal of waste Collection Storage Transportation. Clinical laboratory hazards to the environment from the following and means to prevent: Infectious material, Toxic Chemicals, Radioactive Material, Other miscellaneous wastes Hospital waste Hazards of hospital waste, Management of hospital waste - separation of waste - using incineration - management of mercury Hospital waste management guideline according to WHO.

UNIT IV

Food borne disease and occupational Disease - food intoxication - food infection. Food intoxication (food poisoning) - Bacterial food poisoning - Plant poisoning - Chemical poisoning Food borne infection. Definition of food contamination Sources of food contamination - Human factors -

15 Hours

14 Hours

16 Hours

4 0 0 4 Total Hours 60

15 Hours

Т

L

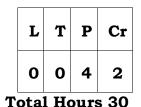
Environmental factors.Occupational diseases, Diseases due to physical agents, Diseases due to chemical agents, Diseases due to biological agents.

Transactional modes

Video based teaching, Collaborative teaching, Case based teaching, Question

- JaDHAv, H &Bhosale, V.M., 1995. Environmental Protection and Laws. Himalaya Pub. House, New Delhi.
- Gadi R., Rattan, S., 2006. Environmental Studies, KATSON Books, New Delhi.
- Mckinney, M.L. & School, R.M., 1996. Environmental Science Systems & Solutions, Web enhanced edition.
- Wanger K.D., 1998. Environmental Management. W.B. Saunders Co. Philadelphia, USA

Course Title- Anatomy & physiology-II (Practical) Course Code:DHA306



Course Contents

List of Practical's / Experiments:

Basic anatomical terminology, anatomical position, anatomical planes, levels of organization in the body, organ systems, skeleton, cavities of the body.

- 1. Lymphatic system Features of lymph vessels, lymphatic tissue & organs, lymphatics, spleen, tonsil, thymus.
- 2. Nervous system Central nervous system, brain, cerebellum, spinal cord, cranial nerves, autonomic nervous system.
- 3. Muscular system Skeletal muscle, cardiac muscle, smooth muscle, muscles of the body.
- 4. Skeletal system Features of bones, axial skeleton, appendicular skeleton.
- 5. Musculoskeletal system Joints of upper & lower limb.
- 6. Respiratory system Nose & paranasal sinuses, pharynx, larynx, trachea, lungs.
- 7. Cardiovascular system Heart & blood vessels.
- 8. Digestive system Oral cavity, pharynx, salivary glands, oesophagus, stomach, small intestine, large intestine, liver, gallbladder, pancreas.
- 9. Urinary system Kidneys, juxtaglomerular apparatus, ureters, urinary bladder, urethra.
- 10. Introduction to genetics Features of chromosomes, DNA.
- 11. Reproductive system in females External & internal genital organs, breast.
- 12. Reproductive system in males Penis, scrotum, testes, prostate gland.
- 13. Endocrine system Hormones, pituitary gland, thyroid gland, parathyroid glands, adrenal glands, endocrine pancreas.

Transactional modes

Video based teaching, Collaborative teaching, Case based teaching, Question

- SampathMadhyastha'sManipal manual of anatomy for allied health sciences
- Krishna Garg &Madhu Joshi's Practical anatomy workbook
- Dixit's Atlas of Histology for Medical Students
- Basic Histology: A Color Atlas & Text
- Jana's Exam Oriented Practical Anatomy

• Krishan's Anatomy Mnemonics

Course Title- Zoology (Practical)

Course Code:DHA307

L T P Cr 0 0 4 2 Total Hours 30

Course Contents

List of Practical's / Experiments:

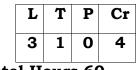
- 1. Microscope, function of its different parts and observation techniques.
- 2. Preparation of temporary mounts of striated muscle, Bed bug, Flea and Louse
- 3. Instruments used for dissections
- 4. Techniques of dissecting mammals
- 5. Use of stethoscope and measure of human blood pressure.
- 6. Stages in the life span of Anopheles and Culex mosquitoes and housefly.
- 7. Characteristics of the stages of each life cycles.
- 8. Demonstration of chart of different organ system in human

Transactional modes

Video based teaching, Collaborative teaching, Case based teaching, Question

2

- Aggarwal, S. 1998. A Textbook of Biology Part II. Vikas Publishing House Pvt. Ltd., New Delhi, India.
- Shukla, G.S. and Upadhyay, V.B. 1993. Economic Zoology.Rastogi Publications, Meerut, India.
- Kotpal, R.L. Modern Textbook of Zoology, Invertebrates.Rastogi Publications, Meerut, India.
- Kotpal, R.L. Modern Textbook of Zoology, Vertebrates.Rastogi Publications, Meerut, India.
- Chatterjee, K.D. Parasitology (Protozology and Helminthology). Medical Publishers, Calcutta, India.



14 Hours

Total Hours 60

Course Contents

UNIT I

Concepts and method of epidemiology

Definition with example: infection and infectious disease, epidemic, endemic, sporadic,

pandemic,exotic,opportunisticinfection,sourceofinfection,reservoir of infection, iatrogenic infection, rate, ratio and proportion, surveillance, control, eradication, elimination.

Concepts of disease causation, Germtheory, Epidemio logical triad, Multifactorial causation, Web of causation

Definition of risk factors & risk groups in relation with particular diseases. Natural history of disease, Concept of risk factors and risks groups.

Epidemio logical triad Agent, Host, Environment. Purpose and function of epidemiology. Methods of epidemiological measurements. Principles

purposes and methodology of descriptive epidemiology.

Common characteristics and attributes of descriptive pidemiology :time, place & person distribution. Principles, purposes and methodologies of screening. Concept of screening.

Pre-requisites/Criteria for screening, Disease to be screened, Test to be applied, Names of common diseases, target populations and tests to be applied for screening.

UNIT II

15 Hours

Dynamics of disease transmission. Outline the transmission cycle of disease (chain of infection). Describe the term "reservoir" in terms of human reservoir in non-living things. Differentiate between direct and indirect modes of transmission; give examples of diseases for each.

Explain the terms "incubation period" and "period of communicability" in relation to a susceptible host. Identify the incubation period and communicable period of common diseases. Infectious disease prevention and control: methods for controlling the reservoir, interruption of transmission and protecting the susceptible host. Discuss each method of control with relationship to a specific disease.

Characteristics of infectious disease epidemics. Investigation and management of infectious disease epidemics.

Definitions and meanings of culture. Elements of culture, beliefs, norms, taboos, traditions, customs, superstitions, religious practices, social boundaries, Relationship between health, illness, behavior and culture.

Cultural practices and their effects on health: personal hygiene, food selections, preparation and storage of food, food taboos, sexual taboos. Diseases: causes, precautions and patient care Steps of the community diagnosis process: Preparation of tools, techniques and work plan, Pretesting of instruments, Rapport building, Data collection, Data processing, analysis, interpretation, Community presentation, Planning and implementation of the Managed Health Project (MHP), Evaluation

Components of community diagnosis. Demographic characteristics, Social, economic and geographic characteristics, Environmental health and sanitation, Knowledge, attitude and practice (KAP) on health and health issue, Maternal and child health, Morbidity and disability, Availability of health services and its utilization. Community resources, Community leaders. Culture and tradition.

UNIT IV

15 Hours

Health needs assessment: felt health needs, observed health needs, real health needs. Principles of needs assessment, Introductions of a micro health project. Steps of a MHP: planning of the MHP, implementation of the MHP. evaluation of the MHP, Important functions of a community presentation: to inform, to motivate for action, to involve community members, Steps of community presentation. Nutritional Interventions, Immunizations Services, Safe motherhood. Community Mobilization & Local Governance Female Community Health volunteers (FCHV)and Mother's Groups, Primary Health Care Outreach Clinic, Free Drug Programmer (FDP), mobilization of Local Health Leaders and Committees, Decentralized Management of Health Services

Transactional modes

Video based teaching, Collaborative teaching, Case based teaching, Question

- Park, K. Park's Textbook of Preventive and Social Medicine. M/S BanarasidasBhanot, Jabalpur, India. Current edition.
- Parker, D.J.P., Practical Epidemiology. ELBS Publications. Current edition.
- Essential Preventive Medicine, by O.P. Ghai, Piyush Gupta. Vikas Publishing House, India. Current edition.
- Basic Epidemiology. WHO publication.

Course Title- General Medicine I Course Code:DHA402

Course Contents

UNIT I

Clinical Methods

History taking & Physical Examination, Principles and procedures for collecting and interpreting Clinical data, Procedure of general physical examination and systemic examinations in regard to all systems, Bedside history and clinical examination practice.

UNIT II

Systemic diseases

Hematological & Cardiovascular, Conditions, Respiratory Disorders, Gastrointestinal Disorders, Endocrine System Disorders, Hepatic Disorders, Central Nervous System Disorders,

UNIT III

Pediatrics

Pediatric examination, Neonatal Conditions, Neonatal conditions, Neonatal disorders, systemic disorders of children, infectious diseases-Mumps, diphtheria, whooping cough, rheumatic fever, poliomyelitis

UNIT IV

Neonatology- Skin disorders, Helminthes infestations, Nutritional disorders, Integrated Management of Childhood illness (IMCI), Infection prevention, Neonatology.

Transactional modes

Video based teaching, Collaborative teaching, Case based teaching, Question

Suggested Readings

• Harrisons Principles of Internal Medicine – Dennis Kasper et al. Volume No. 1&2, 19th Edition Mcgraw Hill, 2015.

Т Ρ Cr L 0 3 3 0 **Total Hours 45**

11 Hours

10 Hours

12 Hours

- Cecil-Text Book of Medicine Lee Goldman. Volume 1 &2 24th Edition Saunders, 2012.
- Oxford Text Book of Medicine David Warrell et al. Volume 1 & 2, 5th Edition Oxford, 2010.

Course Title- General Surgery I Course Code:DHA403

Course Contents

UNIT I

Basic Surgery

Hemorrhage, Management of inflammation, Septicemia, Toxemia, Sinus, fistula, Gangrene, Wound, Tetanus, Acute Pain Abdomen, Hernia, Anal Fissure, Piles, Acute Retention of Urine, Causes of Frequent Urination and Nocturia Management of Rupture of Urethra, Haematuria, Phmosis, Paraphymosis, Hydrocele, Head Injury, Clinical Features and management of Osteomyelitis, Local Anesthesia, Sterilization of Surgical Instruments.

UNIT II

First aid and emergency care

Shock, Poisoning, Injuries, Hemorrhage, External bleeding, Thermal and Chemical Burns, Fracture and Dislocation, Frost Bite, Animal bite and Drowning, Abscess and Cellulites.

UNIT III

Obstetrics

Male and Female reproductive System, mechanism of Menstruation, Conception, Evolution, vaginal Discharge, management of Per Vaginal Bleeding, Post-Menopausal Bleeding, Uterine Prolapsed, Pelvic Inflammatory Diseases : causes, Sign, symptoms and

UNIT IV

Gynecology

Complication of Ectopic pregnancy, Management of Mastitis and Breast Abscess, Management of Normal Labor and Early Diagnosis and referral of Complicated Pregnancy, Labor, Puerperium, Safe Abortions, Permanent and Temporary Contraceptives.

Transactional modes

Video based teaching, Collaborative teaching, Case based teaching, Question

Т Ρ Cr L 1 2 0 3 **Total Hours 45**

10 Hours

12 Hours

12 Hours

Reference Books

- Hamilton Bailey Demonstration of Clinical signs & Symptoms in surgery
- Emergency Surgery By Baily
- H Dudley's Atlas of General Surgery
- Pye's Surgical Handicraft

Ρ

0 3

Cr

Course Title- Pharmacology and Pharmacy II

Course Code:DHA404

Course Contents

UNIT I

Induction Agent: Thiopentone, Diazepam, Midazolam, Ketamine, Propofol, Etomidate. Muscle Relaxants: Depolarizing - Suxamethonium, Non depolarizing - Vecuronium, Atracurium, rocuranium. Inhalational Gases: Gases-02, N20, Air, Agents-Ether, Halothane, Isoflurane, Saevoflurane, Desflurane Reversal Agents: Neostigmine, Glycopyrrolate, Atropine, Naloxone, Flumazenil (Diazepam).

UNIT-II

Local Anaesthetics

Xylocaine, Bupivacaine - Topical, Prilocaine-jelly, Emla - Ointment, Etidocaine. Ropivacaine.

UNIT III

Emergency Drugs

Mode or administration, dilution, dosage and effects Adrenaline, Atropine Ephedrine, Mephentramine

Bi carbonate, calcium, potassium.

Inotropes: dopamine, dobutamine, amidarone

UNIT IV

Aminophylline

Hydrocortisone, Antihistaminic, Antihypertensive -Beta-blockers, Cachannel blockers. Antiarrhythmic- xylocard Vasodilators- nitroglycerin & sodium nitroprusside Respiratory system- Bronchodilators Renal system-Diuretics, frusemide, mannitol

Transactional modes

Video based teaching, Collaborative teaching, Case based teaching, Question

Suggested Readings

"Basic & Clinical Pharmacology" by Bertram G. Katzung, Anthony J. • Trevor

11 Hours

11 Hours

13 Hours

10 Hours

L Т

2

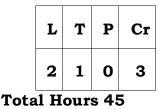
1

Total Hours 45

- "Rang & Dale's Pharmacology" by H.P. Rang, J.M. Ritter, R.J. Flower, and G. Henderson
- "Goodman & Gilman's The Pharmacological Basis of Therapeutics" by Laurence L. Brunton, Bn C. Knollmann, and RandaHilal-Dandan.
- "Pharmacy Practice and the Law" by Richard R. Abood
- "Pharmacy Management: Essentials for All Practice Settings" by Shane P. Desselle, David P. Zgarrick, Greg Alston
- "Pharmacotherapy: A Pathophysiologic Approach" by Joseph T. DiPiro, Gary C. Yee, L. Michael Posey, Stuart T. Haines, Thomas D. Nolin

Course Title- Basic Medical Procedure and First Aid

Course Code:DHA405



Course Contents

UNIT I

The concept of professionalism, Definitions and examples of: legal, ethical, and moral, The code of conduct for Health Post In charge, Demonstration proper techniques according to guidelines: Palpating pulses at different sites, Counting respirations, Taking temperature at different sites, Measuring blood pressure, Recording Vital Signs, Caring for Vital Signs equipment.

Ways to collect subjective and objective data about the patient. General appearance, Chief complaint/history of chief complaint, History of present illness, Past medical history Family history Social personal history, Developmental history Dietary history, Drug history Menstrual history Immunization, Inspection of the patient, Palpation of chest and abdomen

UNIT II

Percussion of chest and abdomen, Techniques for auscultation, Assessment of Jaundice, Anemia, Lymph nodes, Cyanosis, Clubbing, Edema. Advantages and disadvantages of each mode of medicine administration, Principles and physiology of medication absorption, Procedure for safe administration of drugs by orally, rectum, vagina, on topically,into the eye conjunctiva and external ear, Factors increase or reduce the effect of oral and topical medications. Risks of administering drugs directly into the vein, Guidelines for administration of medicinevia parenteral routes.

Definitions and implications of sterile, aseptic and non-sterile, Procedures for application of principles of medical and surgical asepsis, Principles and procedures for hand washing and sanitation, Proper handling of aseptic and sterile equipment.

UNIT III

Purpose of first aid, Essential principles of first aid, Procedures for assessment and intervention in first aid, Disposal and communication responsibilities, Principles of triage with multiple casualties, Clinical features of mild, moderate and severe dehydration, heat reaction, altitude sickness, hypothermia, frostbite. Correct use of rehydration salts and other treatments for dehydration, heat reaction, altitude sickness, hypothermia, frostbite, Indications of severe cases of dehydration, heat reaction, altitude sickness, hypothermia,frostbite which require expert management. Terminology for various types if injury.

Recommended first aid treatment of closed or open wounds (abrasions,

11 Hours thical, and

12 Hours

DHA (DHA23)

contusions, lacerations, puncture, wounds, or burns). Techniques ofbandaging. Control ofhemorrhage. First aid assessment and treatment ofburns.

UNIT IV

10 Hours

Injury due tosnake bites, animal bites, Insect stings and poisoning. Explanation of the patho physiology, types of snake poison (Neuro-toxic and Hemato-toxic), sign and symptoms, emergency and emergency management of poisons snakebites. Methods of proper diagnosis of snakebites Explanation of etiology, reservoir, and modeof transmission, incubation period of rabies and management of suspected rabid animalbites. Causes ofbreathlessness: asthma, pulmonaryembolism, pneumothorax, pulmonaryedema, heartfailure, chronic obstructive pulmonarydisease, hysteria, uremia. Definition ofterms: fullconsciousness, drowsiness, stupor, coma. Principles of emergencyassessment. Common causes of unconsciousness: asphyxia, head injury, shock, fainting, stroke, poisoning, heartattack, convulsions, diabeticemergency, convulsion disorder(hysteria) Management of different causes of unconsciousness. The process and principles of CPR. The process and principles of the treatmentof choking with the Heimlichmaneuver. Circumstances which require modification of these procedures

Transactional modes

Video based teaching, Collaborative teaching, Case based teaching, Question

- First Aid: the Authorized Manual of St. John's Ambulance Association (current edition) Manual for Primary Health Care, Health Learning Materials Center, 1999/2055 Fundamentals of Nursing, Health Learning Materials Center
- Gupta, Rejesh Kumar and Sharma, Rajiv Kumar, Basic Pathology First Aid and Basic Public Health, Revised and Updated 2nd Edition 2016

Course Title- General Medicine I (Practical) Course Code:DHA406



Course Contents

List of Practical's / Experiments:

- 1. Mechanics and interpretation of EKG.
- 2. Interpretation of X-Ray Chest.
- 3. TMT monitoring and interpretation
- 4. Ambulatory EKG monitoring and interpretation.
- 5. Cardiopulmonary resuscitation including BLS and ACLS.

Transactional modes

Video based teaching, Collaborative teaching, Case based teaching, Question

- Harrisons Principles of Internal Medicine Dennis Kasper et al. Volume No. 1&2, 19th Edition Mcgraw Hill, 2015.
- Cecil-Text Book of Medicine Lee Goldman. Volume 1 &2 24th Edition Saunders, 2012.
- Oxford Text Book of Medicine David Warrell et al. Volume 1 & 2, 5th Edition Oxford, 2010.

Course Title- General Surgery I (PRACTICAL)

Course Code:DHA407



Course Contents

List of Practical's / Experiments:

- 1. Observation of general layout and working of OT,
- 2. Understanding the importance of management and maintaining the sanctity of OT,
- 3. scrubbing, working and sterilization of OT instruments,
- 4. Equipment'seg electrocautery etc.,
- 5. Laparoscopic set, shifting of OT patients, pre operative work up of patients,
- 6. Acquisition of basic surgical skills to perform minor/medium surgeries independently (suprapubic cystectomy, Urethral Dilatation, Cystolithotomy, Varicocele)

Transactional modes

Video based teaching, Collaborative teaching, Case based teaching, Question

- Hamilton Bailey Demonstration of Clinical signs & Symptoms in surgery
- Emergency Surgery By Baily
- H Dudley's Atlas of General Surgery
- Pye's Surgical Handicraft

Semester-V

Course Title- General Surgery II

Course Code:DHA501

Course Contents

UNIT I

Obstetrics and Gynecology- Male and Female Reproductive System, mechanism of Menstruation, Conception, Evolution, Vaginal Discharge, Management of Per Vaginal Bleeding, Post-Menstruation, Conception, Evolution, Prolapsed, Pelvic Inflammatory Diseases ,Sign, Symptoms and Complication of Ectopic pregnancy, Management of Mastitis, and Breast Abscess, Management of Normal

Labor and Early Diagnosis and referral of Complication Pregnancy, Labor, Puerperium, Safe Abortions, Permanent and Temporary Contraceptives.

UNIT II

Gall bladder and bile ducts Surgical anatomy ,physiology ,clinical features investigations , treatment of benign and malignant disorders Pancreas Peritoneum ,Omentum ,mesentery and retroperitoneal space Small and large intestines Intestinal Obstruction Vermiform Appendix Rectum Anus and anal canal Hernias ,umbilicus and abdominal wall Genitourinary system :Urinary symptoms, investigation of the urinary tract and anuria, kidney and ureters ,urinary bladder ,prostate and seminal vesicles ,urethra and penis ,testis and scrotum

UNIT III

Eye- General Examination procedures of Eye,Ear,Nose and Throat , Sign and Symptoms and General

Managements of Eye Lid complications, Red Eyes, Trachoma, Corneal ulcer, night Blindness,

Cataract,Pterygium, Iridocyclitis, Exophthalmia, Glaucoma and foreign body in the eyes, Removal

Of Wax and Foreign Bodies, .

UNIT IV

15 Hours

ENT and Oral Health- Sign and Symptoms and Managements of Otitis Media, Otitis External and referral conditions of hearing problems, Deviated nasal Septum, Nasal polyps, Epitasis and Sinusitis, Clinical Features, Complications and management of Acute Tonsillitis, Pharyngitis and Laryngitis, Dental plaques and calculus, Dental Carries, periodontitis, Periodontal pockets and Abscess, Importance and Maintenance of Oral Hygiene

Transactional modes

	L	Т	Р	Cr	
	3	1	0	4	
Total Hours 60					

14 Hours

15 Hours

Video based teaching, Collaborative teaching, Case based teaching, Question

- Hamilton Bailey Demonstration of Clinical signs & Symptoms in surgery
- Emergency Surgery By Baily
- *H Dudley's Atlas of General Surgery*
- Pye's Surgical Handicraft

Т

1

Ρ

0

Cr

4

L

3

Course Title- General Medicine II

Course Code:DHA502

Course Contents

UNIT-I

Respiratory - Cough and Haemoptysis, Breathlessness, Hypoxia and Cyanosis. Infections of upper respiratory tract, tonsils and adenoids, Obstructive sleep apnea, Pneumonia, Suppurative lung disease, COPD and Emphysema, Bronchial asthma, Bronchiectasis, Pleural effusion, Pneumothorax, Mediastinal mass, Carcinoma lung, Chest imaging (X-Ray and CT scan), Bronchoscopy and Spirometery.

UNIT II

Skin Diseases- Introduction to Dermatology, Bacterial Infections of the skin, Fungal Infection of the skin, Viral

Infection of skin , Parasitic infections of the skin , Allergic conditions of the skin, Acne vulgaris,

Psoriasis, Vitiligo, Malaria.

UNIT III

Cardiovascular- Dyspnoea and pulmonary edema, Heart murmur, Hypertension, Chest discomfort, Palpitations, Edema, Syncope. Atherosclerosis, Angina, Myocardial infarction, Revascularisation, Heart failure, Congenital heart diseases (cyanotic and acyanotic), Rheumatic fever and rheumatic heart disease, Infective endocarditis, Brady and Tachyarrhythmias, Diseases of myocardium (cardio-myopathy, myocarditis), Diseases of pericardium, Systemic hypertension, Diseases of the Aorta, CorPulmonale, Pulmonary embolism, Pulmonary hypertension, 57

UNIT IV

Psychiatry- Mental Health Services, Psychiatric Assessment, Causes of Mental illness, Psychosis, Neurosis – anxiety disorders, Neurosis- depressive disorders, Bipolar disorder, Alcohol and drug Abuse, Childhood Mental disorders, Psychosexual Disorders, Psychological trauma, Epilepsy,

Mental Retardation

Transactional modes

Video based teaching, Collaborative teaching, Case based teaching, Question

Suggested Readings

• Harrisons Principles of Internal Medicine – Dennis Kasper et al. Volume No. 1&2, 19th Edition Mcgraw Hill, 2015.

16 Hours

14 Hours

15 Hours

15 Hours

Total Hours 60

- Cecil-Text Book of Medicine Lee Goldman. Volume 1 &2 24th Edition Saunders, 2012.
- Oxford Text Book of Medicine David Warrell et al. Volume 1 & 2, 5th Edition Oxford, 2010

Course Title- Clinical Pathology

Course Code:DHA503

Course Contents

UNIT I Hours

General pathology- Normal cell and tissue structure and function. The changes in cellular structure and function in disease. Causes of disease and its pathogenesis. Reaction of cells, tissues, organ systems.

UNIT II

Parasitology - Intestinal Parasites-Ascaris, Hookworm, Trichuris, Enteroblus, Taenia, Echinococus, HymenolepisEntamoeba, Giardia, Trichomouas, Mode of infection, pathogen city, laboratory diagnosis and prevention of intestinal parasites, Blood and tissue parasites, Defense mechanisms of the body.

UNIT III

Hematology-Blood and Anticoagulants, Blood characteristics, hematological tests and blood collection techniques.

UNITIV

Blood Banking- ABO grouping and its subgroups Rh grouping, Preparation of donor, criteria of an ideal blood donor, history of donor. Blood collection, preservation of blood in blood bank, anticoagulants used in blood banking, Cross matching - major and minor cross matching, preparation of working antiglobulin, serum, principle and importance of cross matching,

Transactional modes

Video based teaching, Collaborative teaching, Case based teaching, Question

16 Hours

15 Hours

15 Hours

L T P Cr 3 1 0 4

Total Hours 60

14

Course Title- Primary Health Care/ family Management

Course Code:DHA504

Course Contents

UNIT I

Epidemiology and Disease control- Definition, Scope, Causes of Disease and infection, Management of Disasters, Management of Epidemics, Causes, Sins, symptoms, Management, Prevention and Control of Gastroenteritis, Dysentery, Cholera, Typhoid Fever, Glardiasis, Malaria, Filariasis, Encephalitis, Kala-agar, Dengue, fever, Parasitic Infestation, Scabies, Chicken Pox, Influenza, Mumps, Rabies, Hepatitis, Ring Worm, Leprosy, Tuberculosis, Helmenthiasis, Pertusis, Measles, Diphtheria, HIV and AIDS, Sexually transmitted infection (STI) and COVID.

UNIT II

Nutrition- Introduction, Proteins, Fats & Carbohydrate, Vitamins, Minerals, Balanced diet, Assessment of

Nutritional status, under nutrition, Nutritional problems of public health, Nutrition Factors in

Selected Diseases, Nutrition education and food taboos and myths.

UNIT III

Community diagnosis- Concept of Culture and health, Introduction to Community Diagnosis, data collection, Data Processing, community presentation, micro Health Project. Community Health Diagnosis & Health Profile, Micro Planning of Health Programme, Supervision, Monitoring and Evaluation of Health Programmers, Health Management Information system (HMIS),

(-----,,,

UNIT IV

15 Hours

Health Management- Planning and Management of Camps, Cold, Chain Management , Health Training Management in different settings, Logistic Management, Organization Structure and Functions Of Ministry of Health and Population(MOHP), Department of Health Service (DOHS), Provincial Health Directorate (PHD), Health Office (HO), Municipality Health Section, Primary Health Care

Center (PHCC), Heath Post (HP) and Basic Health service Centre (BHSC), Health Professional Council Act ,2053 and Regulation , 2056.

Transactional modes

Video based teaching, Collaborative teaching, Case based teaching, Question

Suggested Readings

L	Т	Ρ	Cr
3	1	0	4

14 Hours

15 Hours

Total Hours: 60

- Public Health and preventive medicine
- The Oxford Text Book of Public Health

Course Title- Health Education and Health Management

Course Code:DHA505

Course Contents

UNIT - I

Introduction to Nutrition Meaning and Definition of Nutrition. Factor to consider for developing nutrition plan. General Nutrients of the diet. Daily food requirement in different activities. Appropriate diet before, during and after activity.

UNIT – II

Nutrients: Ingestion to energy metabolism Carbohydrates, Protein, Fat -Meaning, classification and its function.

Role of carbohydrates, Fat and protein during exercise.

Vitamins, Minerals, Water - Meaning, classification and its function.

Role of hydration during exercise, water balance, Nutrition - daily caloric requirement and expenditure.

UNIT – III

Nutrition and Weight Management Meaning of weight management Concept of weight management in modern era Factor affecting weight management and values of weight management.

Concept of BMI (Body mass index), Obesity and its hazard, Myth of Spot reduction, dieting versus exercise for weight control, Common Myths about Weight Loss.

Obesity - Definition, meaning and types of obesity.

Health Risks Associated with Obesity, Obesity - Causes and Solutions for Overcoming Obesity.

UNIT - IV

Steps of planning of Weight Management-Nutrition - Daily calorie intake and expenditure, Determination of desirable body weight.

Balanced diet for Indian School Children, Maintaining a Healthy Lifestyle.

Weight management program for sporty child, Role of diet and exercise in weight management, Design diet plan and exercise schedule for weight gain and loss.

Transactional modes

Video based teaching, Collaborative teaching, Case based teaching, Question

Suggested Readings

15 Hours

Т

0

Ρ

0

Cr

4

16 Hours

14 Hours

15 Hours

Total Hours: 60

L

4

- Bessesen, D. H. (2008). Update on obesity. J ClinEndocrinolMetab.93(6), 2027-2034.
- Butryn, M.L., Phelan, S., &Hill, J. O.(2007). Consistent self-monitoring of weight: a keycomponent of successful weight loss maintenance. Obesity (Silver Spring). 15(12), 3091-3096.
- Chu, S.Y. & Kim, L. J. (2007). Maternal obesity and risk of stillbirth: a metaanalysis. Am JObstetGynecol, 197(3), 223-228.
- DeMaria, E. J. (2007). Bariatric surgery for morbid obesity.NEngl J Med, 356(21), 2176-2183.
- Dixon, J.B., O'Brien, P.E., Playfair, J. (n.d.). Adjustable gastric banding and conventionaltherapy for type 2 diabetes: a randomized controlled trial. JAMA. 299(3), 316-323.

Course Title- General Surgery II (Practical)

Course Code:DHA506

Course Contents

List of Practical's / Experiments:

- 1. Laparoscopic Set,
- 2. shifting of OT patients,
- 3. pre operative work up of patients,
- acquisition of basic surgical skills to perform minor/medium surgeries independently (suprapubic cystostomy, Urethral Dilatation, Cystolithotomy, Varicocele, Orchidectomy, Ureterolithotomy,
- 5. Excision of Cyst & I&D,
- 6. Excision of Breast Lump

Transactional modes

Video based teaching, Collaborative teaching, Case based teaching, Question

- Hamilton Bailey Demonstration of Clinical signs & Symptoms in surgery
- Emergency Surgery By Baily
- H Dudley's Atlas of General Surgery
- Pye's Surgical Handicraft

	L	Т	Ρ	Cr
	0	0	4	2
Total Hours: 30				

Course Title- General Medicine II (Practical)

Course Code:DHA507

Course Contents

List of Practical's / Experiments:

- 1. Assessment of Patient
- 2. Perform general and specific physical examination
- 3. Administer medications
- 4. Oxygen therapy by different methods
- 5. Nebulization
- 6. Chest Physiotherapy
- 7. Maintain Intake, output and documentation
- 8. Pre-operative preparation of patients

Transactional modes

Video based teaching, Collaborative teaching, Case based teaching, Question

- Harrisons Principles of Internal Medicine Dennis Kasper et al. Volume No. 1&2, 19th Edition Mcgraw Hill, 2015.
- Cecil-Text Book of Medicine Lee Goldman. Volume 1 &2 24th Edition Saunders, 2012. Oxford Text Book of Medicine
- Oxford Text Book of Medicine David Warrell et al. Volume 1 & 2, 5th Edition Oxford, 2010.

	L	Т	Р	Cr
	0	0	4	2
Total Hours: 30				

Semester-VI

Course Title- Professional Training/ Internship Course Code:DHA601

L	Т	Р	Cr
0	0	0	20

Total Hours 300

TRAINING REPORT

Students have to carry out a Training Report (on any topic related to community Health program) under the supervision of a faculty. The project report has to be prepared on the basis of the research work carried out. The assessment is done on the basis of the work done and the presentation and viva.